VOLVO

Reference Bulletins:	Subject:	Product
Parts 00-4; 2/90	PRODUCT PLATE	CARS
	200	Group 00
1	Date: FEBRUARY 1990	No. 202

THIS BULLETIN APPLIES TO THE U.S. AND CANADA

PAGE 1 OF 4

REFERENCE: TP 31528/1 (ENGLISH); NEW CAR FEATURES - 1990

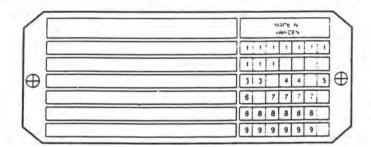
TP 31528/1S (ENGLISH); NEW CAR FEATURES SUPPLEMENT - 1990

TP 30864/5 (ENGLISH); SPECIFICATIONS - 1986-1990

Revised Product Plate - 1990 Model Year

For 1990 M/Y, the product (model) plate has been revised twice.

The first revision occurred as a result of deleting the Service Label (which was located in the trunk area). The information codes (from the service label) were transfered to the right side of the new product plate as explained below.



- 1 = version
- 3 = market
- 4 = emission control
- 5 = steering gear
- 6 = brakes
- 7 = interior
- 8 = color
- 9 = special variant

148098

1990 M/Y Product Plate, first version

The second revision took effect in production from Week 945. (See illus. next page).

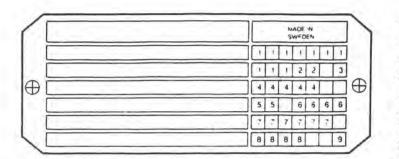
With this latest revision, positions of some codes were changed, and a 'chassis code' was added. Keys listed on the following pages give interpretations of the chassis code.

Important that all Service Personnel Read - Circulate and initial

Printed in the U.S.A.

SERVICE SHOP MANAGER FOREMAN		SERVICE WRITER	SERVICE TECHNICIANS				

© VOLVO CARS OF NORTH AMERICA, a Division of Volvo North America Corporation



1 = version

2 = market

3 = brakes

4 = chassis 5 = emission control

6 = interior

7 = color

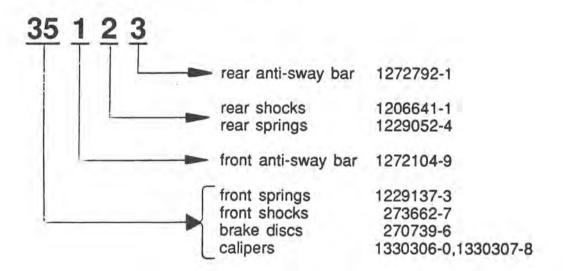
8 = special variant 9 = steering gear

1990 M/Y Product Plate, second (current) version

On 200-series models, the chassis code is given as a 5-digit code (item 4 above) containing the following information:

Position	Components
1,2	front springs, shocks, brake discs and calipers
3	front anti-sway bar
4	rear shocks and springs
5	rear anti-sway bar

The chassis code is interpreted as follows:



Part numbers for positions 1,2 are as follows:

Pos. 1,2	Front springs	Front shocks	Brake discs	Brake calipers	
35	1229137-3	273662-7	270739-6	1330306-0 1330307-8	
36	1229137-3	273393-9	270739-6	1330306-0 1330307-8	
38	1229339-5	273393-9	270739-6	1330306-0 1330307-8	
39	1229339-5	273393-9	270739-6	1330306-0 1330307-8	
40	1229337-9	273662-7	270739-6	1330306-0 1330307-8	
41	1330841-6	273393-9	270739-6	1330306-0 1330307-8	
43	1229339-5	273704-7	270739-6	1330306-0 1330307-8	
46	1330841-6	273704-7	270739-6	1330306-0 1330307-8	
47	1229337-9	273662-7	270739-6	1330306-0 1330307-8	
48	1330842-4	273393-9	270739-6	1330306-0 1330307-8	
49	1330699-8	273662-7	270739-6	1330306-0 1330307-8	

Part numbers for positions 3,4,5, are as follows:

Pos. 3	Front anti- sway bar	Pos. 4	Rear Shocks	Rear Springs	Pos. 5	Rear anti- sway bar
1	1272104-9	1	1272126-2	1212426-9	1	1229313-0
2	1272374-8	2	1206641-1	1229052-4	2	1229956-6
3	1228840-3	3	1228344-6	1206750-0	3	1272792-1
4	1228839-5	4	1206641-1	1229052-4		
5	1272778-0	5	1206641-1	1212427-7		
6 1272836-6	1272836-6	7	1272192-4	1212426-9		
		8	1272127-0	1212426-9		
		9	1229856-8	1212427-7		
		A	1206641-1	1212427-7		